

ELECTRIC TANKLESS WATER HEATER - POINT

INSTANT-FLOW® C-MICRO - LOW ACTIVATION

IDEAL APPLICATION: bar and utility sink manual, meter, or sensor hand washing faucet(s)

PRODUCT FEATURES

- Uses a digital microprocessor for temperature control, Ultra quick response times for temperature variations - 120 times per second. Microprocessor use is the most energy efficient means of heating water
- Unlimited hot water
- Ideal for sensor /hands-free faucets with the 104°F (40°C) factory preset setting; no mixing valve needed
- Ultra Low Flow Activation 0.20 GPM (0.75 LPM)
- Saves water and energy 99% energy efficient
- Meet all CAL GREEN low flow requirements
- Meets LEED v4 low flow requirements
- Vandal resistant rugged cast aluminum housing
- Space saving compact size: 6-1/4" (H) x 9-5/8" x 2-3/4" (159 (H) x 244 x 70mm)
- Meets applicable building codes including ADA, UL, IAPMO, UPC, CSA.
- Environmentally friendly
- Made in the U.S.A.
- Patent Pending
- Field Adjustable Temperature 104-125°F (40-52°C) (Option -ADJ)

Chronomite Instant-Flow C-Micro - Low Activation models are manufactured to provide reliable point-of-use hot water. There is no pressure and temperature relief valve needed (unless required by code), saving time and money on installation.

Housing is fabricated from rugged cast aluminum alloy.

Element assembly is fabricated from Celcon plastic.

Heating coils are nichrome.

Faucet flow controls are supplied with each unit. 3/8" compression fittings are supplied (standard). Optional 1/2" male NPT water connections available.



GUIDE SPECIFICATION Tankless Water Heater shall be a Chronomite Laboratories Model **OPTIONS AMPS VOLTS** with Volts Amps and to heat to a preset temperature of: ○ 104°F (40°C) ○ 110°F (43°C) Other temperature settings available upon request (specify below) (Meets ADA)

120°F (49°C)

(Meets health code)

Unit shall be provided with Celcon waterways, and Nichrome heating coils.

Temperature controlled by microprocessor.

OPTIONS

- O PA 765 ABS Housing (P)
- Satin Finish Stainless Steel Housing (SS)High Polish Finish Stainless Steel (SSP)
- Pressure & Temp Relief Valve Assembly (TP)
- 1/2" Male NPT (NPT08)
- O Field Adjustable Temperature 104° to 125°F (ADJ)
- O Disconnect Switch, Rotary 40A Lockable Nema 4X (2095-1)
- Electrical Conduit Metallic (C)
- Electrical Conduit Non-Metallic (C-NM)
- Nema 4X Cabinet (N4X) (12" x 8" x 5") 304SS



















17451 Hurley St. :: City of Industry, CA 91744 Phone 800-447-4962 :: 626-937-4270 Fax 626-937-4279 :: www.chronomite.com





ELECTRIC TANKLESS WATER HEATER - POINT OF USE

INSTANT-FLOW® C-MICRO - LOW ACTIVATION

For the model being selected, please place the corresponding amps and volts values in the Guide Specifications on the first page.

MODEL	44400	VOL TO	90°C	WATTS	ACTIVATION	°F TEMPERATURE RISE @				
MODEL	AMPS	VOLTS	WIRE		GPM	0.35 GPM	0.50 GPM	1.00 GPM	1.50 GPM	2.00 GPM
CM-12L/120	12	120	14 AWG	1440	0.20	28	20			
CM-12L/208	12	208	14 AWG	2500	0.20	49	34			
CM-12L/240	12	240	14 AWG	2880	0.20	56	39	20		
CM-12L/277	12	277	14 AWG	3320	0.20	65	45	23		
CM-15L/120	15	120	14 AWG	1800	0.20	35	25			
CM-15L/208	15	208	14 AWG	3120	0.20	61	43	21		
CM-15L/240	15	240	14 AWG	3600	0.20	70	49	25		
CM-15L/277	15	277	14 AWG	4150	0.20	81	57	28		
CM-20L/120	20	120	12 AWG	2400	0.20	47	33			
CM-20L/208	20	208	12 AWG	4160	0.20	81	57	28		
CM-20L/240	20	240	12 AWG	4800	0.20	90+	66	33	22	
CM-20L/277	20	277	12 AWG	5540	0.20	90+	76	38	25	
CM-30L/120	30	120	10 AWG	3600	0.20	70	49	25	16	
CM-30L/208	30	208	10 AWG	6240	0.20	90+	85	43	28	21
CM-30L/240	30	240	10 AWG	7200	0.20	90+	90+	49	33	25
CM-30L/277	30	277	10 AWG	8310	0.20	90+	90+	57	38	28
CM-40L/208	40	208	8 AWG	8320	0.20	90+	90+	57	38	28
CM-40L/240	40	240	8 AWG	9600	0.20	90+	90+	66	44	33
CM-40L/277	40	277	8 AWG	11080	0.20	90+	90+	76	50	38

Note 1: Maximum temperature rise may be governed by preset outlet temperature.

Note 2: Local plumbing and electrical codes must be followed for installation of water heater and the accessories.

INSTANT-FLOW® C-MICRO - LOW ACTIVATION METRIC CHART

	90°C ACTIVATION °C TEMPERATURE RISE @									
MODEL	AMPS	VOLTS	WIRE	WATTS	LPM	1.30 LPM	2.00 LPM	4.00 LPM	6.00 GPM	8.00 LPM
CM-12L/120	12	120	14 AWG	1440	0.75	16	10			
CM-12L/208	12	208	14 AWG	2500	0.75	28	18			
CM-12L/240	12	240	14 AWG	2880	0.75	32	21	10		
CM-12L/277	12	277	14 AWG	3320	0.75	37	24	12		
CM-15L/120	15	120	14 AWG	1800	0.75	20	13			
CM-15L/208	15	208	14 AWG	3120	0.75	34	22	11		
CM-15L/240	15	240	14 AWG	3600	0.75	40	26	13		
CM-15L/277	15	277	14 AWG	4150	0.75	46	30	15	10	
CM-20L/120	20	120	12 AWG	2400	0.75	27	17			
CM-20L/208	20	208	12 AWG	4160	0.75	46	30	15	10	
CM-20L/240	20	240	12 AWG	4800	0.75	50+	34	17	11	
CM-20L/277	20	277	12 AWG	5540	0.75	50+	40	20	13	10
CM-30L/120	30	120	10 AWG	3600	0.75	40	26	13		
CM-30L/208	30	208	10 AWG	6240	0.75	50+	45	22	15	11
CM-30L/240	30	240	10 AWG	7200	0.75	50+	50+	26	17	13
CM-30L/277	30	277	10 AWG	8310	0.75	50+	50+	30	20	15
CM-40L/208	40	208	8 AWG	8320	0.75	50+	50+	30	20	15
CM-40L/240	40	240	8 AWG	9600	0.75	50+	50+	34	23	17
CM-40L/277	40	277	8 AWG	11080	0.75	50+	50+	40	27	20

Note 1: Maximum temperature rise may be governed by preset outlet temperature.

Note 2: Local plumbing and electrical codes must be followed for installation of water heater and the accessories.

Chronomite Laboratories assumes no responsibility for use of void or suspended data. © Copyright Chronomite Laboratories, Inc. Member of Morris Group International, City of Industry, CA Please visit www.chronomite.com for most current specifications.

ARY IG	Company			CHRONOMITE
			0 "	LABORATORIES, INC.
N SI	Model Number & Options		Quantity	PH. 800-447-4962
트 X 된	Contact	Title		626-937-4270
SELEC & AP MAN	Signature (Approval for Manufacturing)			FAX 626-937-4279 www.chronomite.com
				IECM E 02/01/2



ELECTRIC TANKLESS WATER HEATER - POINT OF USE

INSTANT-FLOW® C-MICRO - LOW ACTIVATION

TECHNICAL DIMENSIONS INSTANT-FLOW® C-MICRO - LOW ACTIVATION Dimensions: 159 (H) x 244 x 70mm Weight: 2.27 Kg Materials: Rugged cast aluminum housing Celcon plastic element assembly with nichrome coils Housing Color: White Minimum Operating Flow Rate: 0.75 LPM Minimum Operating Pressure: 172 kPa Maximum Operating Pressure: 552 kPa Maximum Pressure: 1034 kPa Maximum Water Temperature: 71°C 60°C Maximum Ambient Operating Temperature:

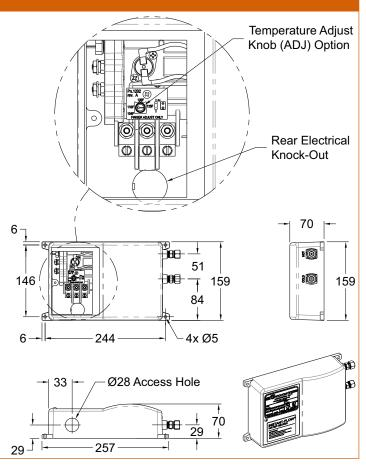
GENERAL NOTES:

Listing:

 The microprocessor adjusts the heater's power for variations in flow rates, inlet water temperature and pressure to assure the selected factory preset water temperature.

UL, IAPMO, UPC, ADA, ETL

- 240V models when operated at 220V will have approximately a 15% wattage decrease.
- 120V models when operated 110V will have approximately a 15% wattage decrease.
- Instant-Flow C-Micro is ideal for sensor/hands-free faucets with the 104°F (40°C factory preset setting temperature; no mixing valve needed
- Factory setting of 110°F or above require cold water mixing at the hand wash faucet.
- Microprocessor limits temperature increase according to the preselected temperature.



Chronomite Laboratories assumes no responsibility for use of void or suspended data. © Copyright Chronomite Laboratories, Inc. Member of Morris Group International, City of Industry, CA Please visit www.chronomite.com for most current specifications.

MARY OR NG	Company			CHRONOMITE
SUMI VAL F CTURI	Model Number & Options		Quantity	LABORATORIES, INC. PH. 800-447-4962
PPRO NUFA	Contact	Title		626-937-4270 FAX 626-937-4279
SELE & A MA	Signature (Approval for Manufacturing)		Date	www.chronomite.com



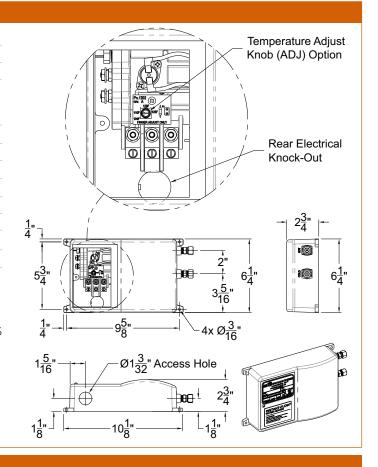
ELECTRIC TANKLESS WATER HEATER - POINT OF USE

INSTANT-FLOW® C-MICRO - LOW ACTIVATION

TECHNICAL DIMENSIONS INSTANT-FLOW® C-MICRO - LOW ACTIVATION 6-1/4" (H) x 9-5/8" x 2-3/4" Dimensions: Weight: Materials: Rugged cast aluminum housing Celcon plastic element assembly with nichrome coils Housing Color: White Minimum Operating Flow Rate: 0.2 GPM Minimum Operating Pressure: 25 PSI Maximum Operating Pressure: 80 PSI Maximum Pressure: 150 PSI Maximum Water Temperature: 160°F Maximum Ambient Operating Temperature: 140°F Listing: UL, IAPMO, UPC, ADA, ETL

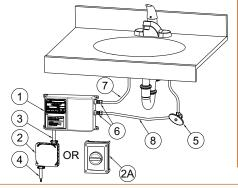
GENERAL NOTES:

- The microprocessor adjusts the heater's power for variations in flow rates, inlet water temperature and pressure to assure the selected factory preset water temperature.
- 240V models when operated at 220V will have approximately a 15% wattage decrease.
- 120V models when operated 110V will have approximately a 15% wattage decrease.
- Instant-Flow C-Micro is ideal for sensor/hands-free faucets with the 104°F (40°C factory preset setting temperature; no mixing valve needed
- Factory setting of 110°F or above require cold water mixing at the hand wash faucet.
- Microprocessor limits temperature increase according to the preselected temperature.



Notes:

- 1. Heater to be installed below the level of all hot water outlets serviced by the Heater.
- Diagram shown with standard 3/8" Compression Fitting. Optional 1/2" NPT Male water connections available.
- 1 Instant-Flow Micro Heater
- 2 Electrical Junction Supply Box (Optional)
- (2A) 2095-1 Disconnect Switch (Optional)
- (3) Electrical Supply Conduit
- (4) Electrical Supply Wire
- (5) Dual Outlet Stop, 3/8" Comp. Outlet Connections
- (6) 3/8" Comp. x 1/4" NPT Fittings (supplied)
- 7 3/8" Hot Water Outlet
- (8) 3/8" Cold Water Inlet



Hot or Neutral Hot "GND" is Earth Ground Conduit Refer to Local Code for Wire size

ATTENTION: Unit must be hard wired.

NOTE: Heaters are single phase. All tests are measured at the output of the heater.

Chronomite Laboratories assumes no responsibility for use of void or suspended data. © Copyright Chronomite Laboratories, Inc. Member of Morris Group International, City of Industry, CA Please visit www.chronomite.com for most current specifications.

MARY OR NG	Company			CHRONOMITE
SUMIN VAL F	Model Number & Options		_Quantity	PH. 800-447-4962
CTION PPRO NUFA	Contact	Title		626-937-4270 FAX 626-937-4279
SELE & A MA	Signature (Approval for Manufacturing)		_Date	www.chronomite.com